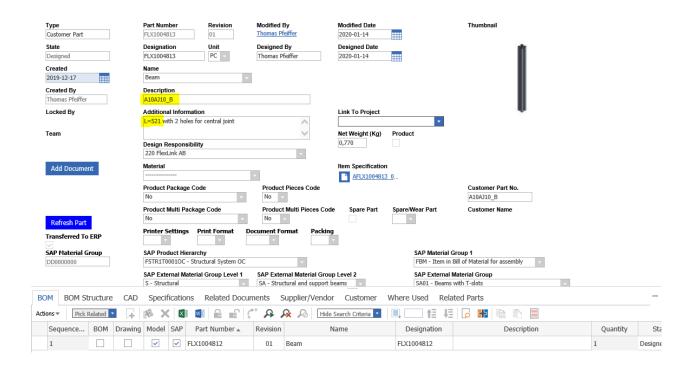


How to update items for JJS/Ocado in Coral & SAP

Coral:

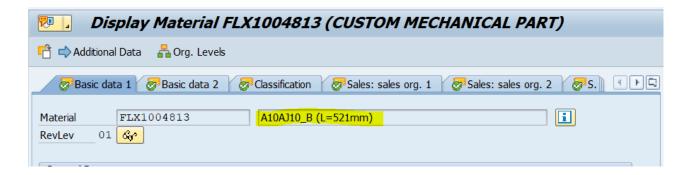
All updates in Coral should be done according to the normal FlexLink standard rules but JJS/Ocado drawing number and revision should be updated in the *Description* field. If a beam length is changed this information should also be updated in the *Additional Information* field.

In assemblies a BOM-list document is included that is printed and added to the shipment. This must be updated accordingly with update of BOM-material, including the revision of this in Coral (see pictures below).

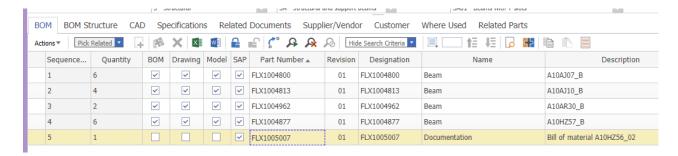


SAP:

The information in the *Description* field including length from *Additional information* field is manually added to the field *Material description* in SAP (see pictures below). This info ends up on the beam and/or packaging label (see packaging specification 6761283). If cost is changed contact the product manager for the TC assortment reg. possible update of T1-price.



BOM-list:





Bill of material

Sub group A10HZ56_02 / FLX1004879

Qty.	Ocado item no.	Length [mm]	FlexLink item no.
6	A10AJ07_B	721	FLX1004800
4	A10AJ10_B	521	FLX1004813
2	A10AR30_B	1162	FLX1004962
6	A10HZ57_B	1385	FLX1004877